
Kettle Teapot





Home Accessories—Product Sheet

by Norm Architects

Kettle Teapot

Product Type

Teapot

Production Process

The kettle is made from mouth blown borosilicate glass. The tea egg is made from pressed steel.

Dimension (cm / in)

Volumen 0.75 L: Ø:13 cm / 5,1" H: 14 cm / 5,5"

Volumen 1.5 L: Ø: 13 cm / 5,1" H: 19 cm / 7,9"

Weight item (kg)

0.75 L: 0,37 kg 1.5 L: 0,44 kg

Materials

Glass, stainless steel, plastic, silicone

Colours Clear Glass

Packaging Type

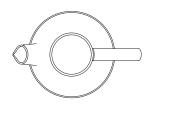
Giftbox

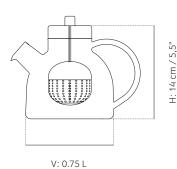
Packaging Measurement (H * W * D)

0.75 L: 44,5 cm * 13 cm * 21,5 cm 1.5 L: 44,5 cm * 11,5 cm * 21 cm

Care Instructions

For general use, the teapot can be washed in a dishwasher on a normal washing program. We recommend using a cloth to dry afterwards. Do not use any cleaners with chemicals or harsh abrasives.





Ø: 13 cm / 5,1"

V: 1.5 L Ø: 13 cm / 5,1" 19 cm / 7,9"

÷

For those of us who drink tea, the daily pause to put on the kettle and linger awhile with our thoughts is precious. The Kettle Teapot is intended to slot into your tea drinking daily ritual. Its design is mindful of traditional Oriental cast iron teapots, re-interpreted here in heat-resistant glass. Kettle Teapot is a delight for all the senses – allowing the tea-brewer to feast on visual and aroma of tea. The 'tea egg' is placed in the centre of pot to hold the leaves. Raise the egg by its silicone string for a perfectly brewed cup every time. This new smaller size is made for one cup or two.

About the Designer

Founded in Copenhagen in 2008 by Jonas Bjerre-Poulsen and Kasper Rønn, Norm Architects specialise in residential architecture, commercial interiors, industrial design, photography and art direction. Today, the group regularly collaborates with MENU, helping to drive the evolution of the brand and its product offerings. Norm Architects' name reflects the group's emphasis on the importance of drawing inspiration from norms and traditions within architecture and design – particularly the Scandinavian design principles of timeless aesthetics and natural materials, and the modernist values of restraint and refinement. Guided by these principles, Norm Architects produce design that unites good materials and craftsmanship, while embodying beauty, traditions, history and, most importantly, timeless simplicity, where there is nothing more to add or take away.

Kettle Teapot



0.75 L 4545119



1.5 L 4545129